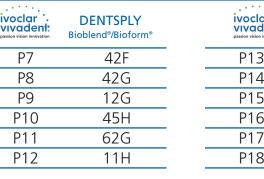
BlueLine® Plus

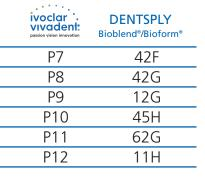
Anterior Mould Comparison Chart

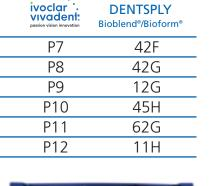
ivoclar vivadeni:	DENTSPLY Bioblend®/Bioform®
P1	55D
P2	21D
Р3	42D
P4	43F
P5	12E
P6	22E

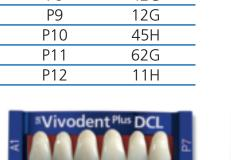
ivoclar vivadeni:	DENTSPLY Bioblend®/Bioform®
P7	42F
P8	42G
P9	12G
P10	45H
P11	62G
P12	11H

ivoclar vivadeni:	DENTSPLY Bioblend®/Bioform®	IVO VIVO passion v
P7	42F	P1
P8	42G	P1
P9	12G	P1
P10	45H	P1
P11	62G	P1
P12	11H	P1









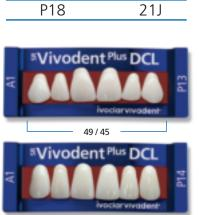












DENTSPLY Bioblend®/Bioform®

32E

21C

43D

22G

24F









SR Ivocap®

SRIvocap® is a denture base injection compensates for polymerization shrinkage. The uniquely designed salvocap acrylic to incremen-

tally polymerize from the anterior to the posterior while additional material continually injects to compensate for the shrinkage. The result is a better fitting, more comfortable restoration that requires fewer chair-side adjustments.

ProBase®

This denture base acrylic has a shape, shade consistency, and can be cured by six different polymerization methods. Shades are coordinated between ProBase® Hot, ProBase® Cold and The Stratos® line of articulators



BlueLine® **FormSelector**™

select denture easy steps. The BlueLine®

FormSelector™ features a caliappropriate sized BlueLine® esthetic denture tooth. The fan style arrangement of the FormSelector presents the actual size of each maxillary anterior mould in order of width (small, and bold), and length (short to long). This arrangement allows the dental professional to hold

Stratos®

is a user-friendly system that offers several components specifically designed for



United States

716.691.0010

800.533.6825

Fax: 716.691.2285

175 Pineview Drive

removable applications. Durability, maintainability and simplicity highlight this popular

line of articulators. The articulators.

Accu-Dent®

The Accu-Dent® system is an designed for one appointment

UTS Facebow

The Universal Transferbow System is used for skull/joint related



orientation of models on the Stratos[®] line of articulators. The UTS enables registration in either Camper's or Frankfort horizontal planes.

BlueLine® Shade Guide Designed exclusively

esthetic denture teet



sionals a precise method for shade communication for full and partial dentures. Manufactured using the same material and shade format as BlueLine® esthetic denture teeth, the BlueLine® shade guide simplifies shade selection and ensures patient satisfaction.

Preference[™] Shade

esthetic denture base and other dental experts. Preference™ has tissue-like translucency and natural fibers for exceptional esthetics.



passion vision innovation



ivoclarvivadent.com

© 2010 Ivoclar Vivadent, Inc. Accu-Dent is not a registered trademark of Ivoclar Vivadent, Inc. IPN, Bioblend IPN, Bioform IPN, Portrait IPN, Biotone and Trublend SLM are registered trademarks of Dentsply International, Inc. All other products mentioned are trademarks or registered trademarks of Ivoclar Vivadent, Inc. Data available upon request. 601442 Rev. 5 5/2011

Canada

2785 Skymark Avenue, Unit 1 Amherst, NY 14228 Mississauga, Ontario L4W 4Y3 905.238.5700 800.263.8182 Fax: 905.238.5711 mail@ivoclarvivadent.com mail@ivoclarvivadent.com





Ivoclar Vivadent denture teeth

The Ivoclar Vivadent Worldwide Esthetic Team brought together leading academicians, ceramists and technologists to achieve the ultimate in denture tooth esthetics.

have always been known for superior esthetics. The secret lies in the natural layering. Since natural teeth have different dentin cases, or give the complete and incisal layers, **Blue**Line® denture teeth reproduce these layers for natural esthetics.

Designed for any removable or implant restoration, **Blue**Line® denture teeth easily blend next to natural teeth in partial denture denture wearer a beautifully natural and esthetic appearance

A-D & BLEACH SHADES

BlueLine® esthetic denture teeth are available in all 16 A-D and four exclusive bleach shades. The newest technologies were used to formulate and exactly replicate all the internal shades so that each and every shade is consistent. Precise shade communication is best achieved using the BlueLine® shade guide.

These new shades will particularly simplify shade matching for partial denture cases.

The new BL Series bleach shades are designed to answer patients' requests for younger looking restorations or to match existing adjacent bleached teeth.



BLUELINE® ESTHETIC DENTURE SYSTEM

BlueLine® incorporates a variety of posterior occlusion options as well as several anterior moulds.

OCCLUSION OPTIONS

BlueLine® posterior teeth were designed to offer the widest choice of denture occlusion available.

SROrthoplane® DCL

SROrthoplane® DCL

are the most esthetic

SROrtothoplane® DCL teeth

monoplane posterior teeth

available. The talents of

one of the world's leading

ceramists, Lee Culp, CDT,

created the illusion of

natural tooth anatomy

degree occlusion. The

maxillary premolars have

esthetically blends with the

maxillary cuspid. They also

a **cusp-like effect** that

feature the *fast set-up*

ridge lap design for

quick and easy set-up

and equilibration.

while maintaining the zero



SROrtholingual® DCL

Designed to set in

combination, the

and SROrthoplane® DCL

mandibular sROrthoplane®

DCL feature a central

groove that accommo-

dates the maxillary

lingual cusps of the

SROrtholingual® DCL. Both

tooth lines feature the

fast set-up ridge

lap design.



SROrtholingual® DCL

Designed by Lee Culp,

CDT, along with leading

Specifically indicated for

denture occlusion experts.

lingual contact occlusion.

SROrtholingual® DCL teeth

feature progressively

decreasing maxillary

lingual cusps, shallow

mandibular cusp angles,

and an uncomplicated

central fossa. They can

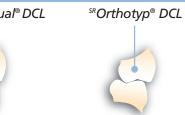
schemes and feature

the fast set-up ridge

lap design.

accommodate balanced

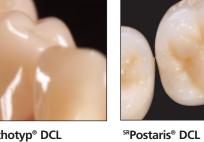
and non-balanced occlusal

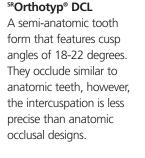


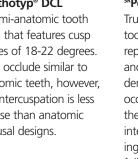


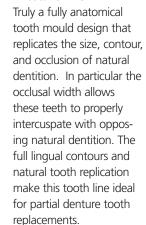
ANATOMIC











BlueLine® anterior teeth offer a wide variety of shapes and sizes.

ANTERIOR

MOULDS

BlueLine® anteriors offer 42 maxillary and 8 mandibular moulds to accommodate all size and shape requirements.

BlueLine® anterior denture teeth are purposely asymmetrical from one side of the arch to the other for a more natural individual tooth appearance.

The proximal contact points of **Blue**Line® teeth are in the same positions as their natural counterparts

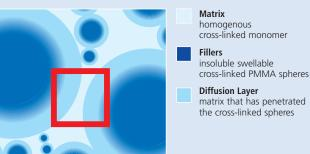
Another distinguishing feature is the natural incisal wear patterns noted particularly on the mandibular incisors

DCL MATERIAL

DCL stands for "Double Cross-Linked" **Blue**Line® takes advantage of this exceptional material to give you high wear resistance.

The density of DCL material provides:

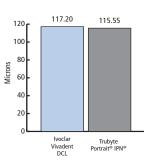
- High wear resistance
- Plaque resistance
- Shade stability
- Outstanding polishability Resistance to breaking
- or cracking
- Stain resistance
- Superior bond to denture base materials



EXCEPTIONAL WEAR RESISTANCE

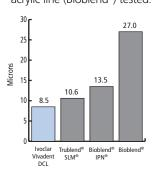
LOCALIZED WEAR

Dr. Shiro Suzuki, University of Alabama, conducted a wear study examining the localized wear and measuring the wear resistance of Ivoclar Vivadent DCL - composition teeth (Ortholingual®) compared to IPN® (Trubyte Portrait®) in a simulated oral environment (UAB Oral Wear Simulator). He found similar excellent wear resistance for both lines of teeth.



GENERALIZED WEAR

Using an identical wear testing machine, but evaluating generalized wear. Dr. Karl Leinfelder compared the wear resistance of DCL-composition teeth (SR-Antaris®) with both Trublend® SLM® and Bioblend® IPN® and found no statistical differences in the results. All of the teeth tested were significantly more wear resistant than the conventional acrylic line (Bioblend®) tested.



CLINICALLY PROVEN

Ivoclar Vivadent's DCL composition and its clinical efficacy has also been successfully documented in clinical studies. In a prospective 36 month study by Drs. Celar and Slavicek, et al, the clinical performance of DCL composition teeth were evaluated using over twenty parameters to gauge clinical performance. The study encompassed full denture, partial dentures and implant supported over-dentures.

change in wear from first recall. For over 10 years, thousands of patients have been relying on DCL teeth from Ivoclar Vivadent for their perfect smile.

An additional study report by

Münster, Germany) followed 30

patients with DCL teeth for over

acceptable results in all categories,

Dr. Marxkors (University at

5 years and found clinically

with no observed significant



All BlueLine® Esthetic Denture Teeth are backed by a 10-Year Warranty!

